# NEDGROUP INVESTMENTS INCOME MULTIFUND CLASS - DISTRIBUTING CLASS C

# February 2024

Marketing Communication



# SYNTHETIC RISK REWARD INDICATOR



Equity and property investments are volatile by nature and subject to potential capital loss. For credit and income instruments, while unlikely, capital loss may also occur due to an event like the default of an issuer. For full details of risks, please refer to the risk section in the prospectus and KIID.

# GENERAL INFORMATION

PERFORMANCE INDICATOR: Cash over a minimum 3 years (USD: 3M SOFR / GBP: 3M SONIA)\*\*

#### APPROPRIATE TERM: Minimum 3 years MORNINGSTAR CATEGORY: Morningstar Global Bonds

INVESTMENT MANAGER: Nedgroup Investments (IOM) Limited; licensed by the Isle of Man Financial Services Authority. An Isle of Man based fund manager providing investment management services to assets in excess of USD 5bn.

GBP 30.5m

### FUND LEGAL STRUCTURE: Irish OEIC UCITS

DOMICILE OF FUND: Ireland

INCEPTION DATE: 26 January 2012 Class C GBP: 19 November 2013 Class C USD: n/a

#### MARKET VALUE OF FUND:

PRICES (as at 29 February 2024)Class C GBP:GBP 7.6046Class C USD:USD 10

### MANAGEMENT FEE CLASS C: 0.4% p.a.

ON-GOING CHARGES (as at 29 February 2024)<sup>2</sup> Class C: 0.92% FUND OBJECTIVE

The Income MultiFund aims to provide a low risk, low volatility investment option over the medium to longer-term.

The Sub-Fund is actively managed and is not managed in reference to any benchmark. It is managed by reference to a performance target which is to outperform USD 3M SOFR over a minimum three years.

## SUITABILITY & RISK AND REWARD

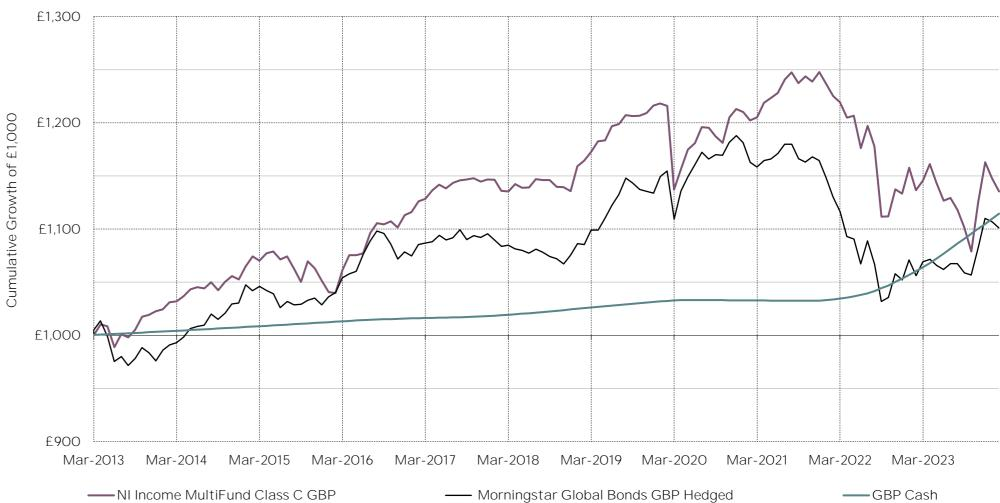
The Income MultiFund is suitable for clients with an investment time horizon of a minimum 3 years. Investing in the fund involves a risk to capital in order to achieve the desired return.

To achieve the investment objective, the portfolio invests across a range of asset classes within a strategic and tactical asset allocation framework designed to maximise diversification benefits. An absolute and relative valuation-based approach underpins this framework, resulting in a multilayered process to facilitate disciplined decision-making and risk management.

Portfolio construction combines exposures to active fund managers, who are expected to outperform their defined benchmarks and passive investment vehicles which provide low cost access to markets. This blend of active and passive funds is used to create a competitively priced investment solution.

# FUND PERFORMANCE<sup>1</sup>

Past Performance is not indicative of future performance and does not predict future returns



Class C GBP monthly returns and cumulative growth of £1,000. The figures in the chart above assume reinvestment of dividends.

MINIMUM INVESTMENT CLASS C

#### GBP 1,000 / USD 1,500

#### DEALING: Daily

#### NOTICE PERIODS

Subscriptions: T-1 4pm Redemptions: T-1 4pm

#### SETTLEMENT PERIODS

Subscriptions: T+3 Redemptions: T+3

#### DIVIDEND DATES:

End March, June, September and December

#### DISTRIBUTION YIELD OF DISTRIBUTING CLASS:

Class A Dist: 3.53% Based on last four quarterly distributions as a percentage of current share price. Last dividend 29 December 2023

#### ISIN / SEDOL

Class C Dist GBP: IEOOB9CLX269 / B9CLX26 / NIMIGCD ID Equity Class C Dist USD: IEOOB9CS1S96 / B9CS1S9 / NIMIUCD ID Equity

### MINIMUM DISCLOSURE DOCUMENT

Please note: Differences may exist due to rounding

#### CUMULATIVE AND ANNUALISED PERFORMANCE, % CHANGE NET OF FEES

SINCE FUND INCEPTION	FUND GBP	GBP PEER GROUP	GBP Cash	FUND USD	USD PEER GROUP	USD Cash
(19 August 2011)	%	%	%	%	%	%
3 Months	0.9%	1.7%	1.3%	n/a	n/a	n/a
6 Months	1.5%	3.2%	2.6%	n/a	n/a	n/a
1 Year	-0.1%	4.3%	5.1%	n/a	n/a	n/a
YTD	-2.4%	-0.8%	0.9%	n/a	n/a	n/a
3 Years (ann.)	-1.9%	-1.8%	2.6%	n/a	n/a	n/a
5 Years (ann.)	-0.5%	0.3%	1.7%	n/a	n/a	n/a
Since inception (ann.	1.2%	0.9%	1.0%	n/a	n/a	n/a

# DISCRETE YEAR PERFORMANCE, % CHANGE NET OF FEES<sup>1</sup>

PERIOD	FUND GBP	GBP PEER GROUP	GBP Cash	FUND USD	USD PEER GROUP	USD Cash
	%	%	%	%	%	%
2023	2.6%	5.5%	4.9%	n/a	n/a	n/a
2022	-9.2%	-9.6%	2.0%	n/a	n/a	n/a
2021	2.9%	-2.0%	0.0%	n/a	n/a	n/a
2020	-0.3%	4.8%	0.2%	n/a	n/a	n/a
2019	7.1%	5.4%	0.7%	n/a	n/a	n/a
2018	-0.9%	-1.9%	0.6%	n/a	n/a	n/a

Class C performance net of fees as of 29 February 2024. \* Since inception annualised.

GBP Peer Group is Morningstar Global Bonds – GBP Hedged. USD Peer Group is Morningstar Global Bonds – USD Hedged. Both are net of fees. For full detail on fees and charges, please see Prospectus and Supplement.

\*\*Cash peformance indicators calculated using USD and GBP LIBID 3 month figures to 31st January 2022. From 1st February transitioned to using 3mo SOFR for USD and 3mo SONIA for GBP.

1) The annualised total return is the average return earned by an investment each year over a given time period. Performance is calculated for the portfolio and individual investment performance may differ as a result of initial fees, the actual investment, the actual investment date, the date of any reinvestment and dividend withholding tax. Data source Nedgroup Investments (IOM) Limited.

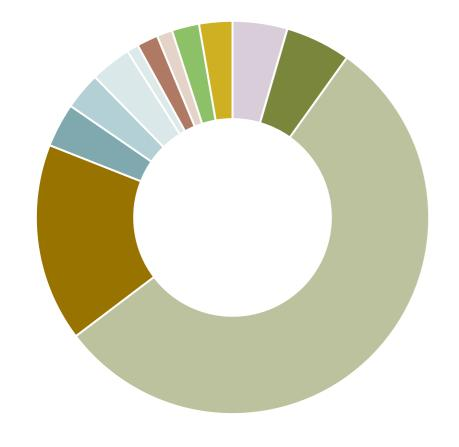
2) The on-going fee is a measure of the actual expenses incurred in the management of the Classes of the Sub-Fund. The on-going fee shown is expressed as a percentage of the monthly average value of the portfolio calculated over a 12-month period as at the date shown. The current on-going fee cannot be used as an indication of future on-going fees. A higher on-going fee does not necessarily imply a poor return, nor does a low on-going fee imply a good return.

# NEDGROUP INVESTMENTS INCOME MULTIFUND

February 2024



## ASSET ALLOCATION



4.5%	Real Assets	11.0%
4.5%	Property	3.6%
	Renewables	3.1%
	Infrastructure	3.4%
	Commodities	1.0%
76.5%	Alternative Strategies	5.3%
54.8%	Asset Backed Lending	1.7%
5.4%	Music Royalties	1.3%
16.3%	Energy Efficiency & Storage	2.3%
	Cash	2.7%
	4.5% 76.5% 54.8% 5.4%	<ul> <li>4.5% Property</li> <li>Renewables</li> <li>Infrastructure</li> <li>Commodities</li> </ul> 76.5% Alternative Strategies 54.8% Asset Backed Lending 5.4% Music Royalties 16.3% Energy Efficiency & Storage

Cash

2.7%


#### FULL PORTFOLIO HOLDINGS

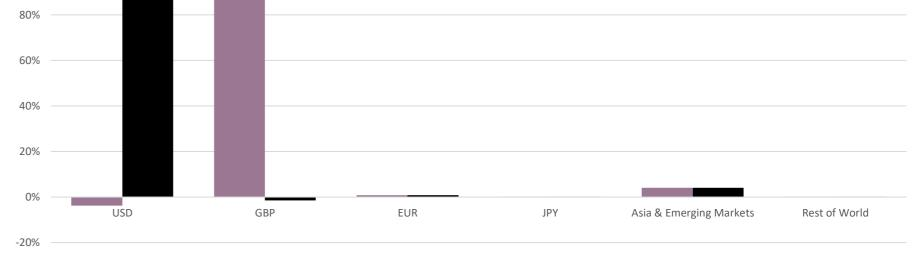
EQUITY	4.5%
iShares FTSE UK Dividend Plus	4.5%
FIXED INCOME	76.5%
Nedgroup Global Strategic Bond Fund	16.3%
iShares \$ Treasury Bond 3-7yrs UCITS ETF	15.9%
iShares \$ Treasury Bond 7-10YRS UCITS ETF £H	15.7%
iShares \$ Treasury Bond 1-3YR UCITS ETF	12.7%
iShares \$ TIPS UCITS ETF GBP H	8.0%
PIMCO Global IG Credit	5.4%
ISHARES CORE UK GILTS	2.5%
REAL ASSETS	11.0%
Atlas Global Infrastructure GBP Unhedged	2.3%
Target Healthcare REIT	1.7%
3i Infrastructure Plc	1.1%
Greencoat UK Wind	1.0%
WisdomTree Core Physical Gold ETC	1.0%
The Renewables Infrastructure Group	0.9%
Impact Healthcare REIT	0.8%
BMO Commercial Property Trust	0.7%
John Laing Environmental Assets Group	0.6%
Greencoat Renewables	0.5%
Empiric Student Property	0.5%
ALTERNATIVE STRATEGIES	5.3%
GCP Asset Backed Income Fund	1.6%
Hipgnosis Songs Ordinary Shares	1.3%
SDCL Energy Efficiency Income Trust	0.9%
Gore Street Energy Storage Fund	0.8%
Gresham House Energy Storage Fund	0.5%
KKV Secured Loan Fund C Shares	0.1%
CASH	2.7%
	100.0%

#### FIXED INCOME - CREDIT QUALITY<sup>1</sup>

ААА	75.7%
AA	6.6%
А	5.5%
BBB	8.8%
< BBB	3.4%
	100.0%

Yield To Maturity	4.20%
Average Weighted Maturity (in year	5.76
Average Modified Duration (in years	4.91





#### KEY RISKS

- The Fund could lose money if a counterparty with which the Fund trades becomes unwilling or unable to meet its obligations, or as a result of failure or delay in operational processes or the failure of a third party provider.

- Shares can lose value rapidly, and typically involve higher risks than bonds or money market instruments. The value of your investment may fall as a result.

- The Fund invests in other funds (including exchange traded funds and investment trusts/companies), which may introduce more risky assets, derivative usage and other risks, as well as contributing to a higher level of ongoing charges.

- The Fund may use derivatives with the aim of reducing risk or managing the portfolio more efficiently. However this introduces other risks, in particular, that a derivative counterparty may not meet its contractual obligations.

- If the Fund holds assets in currencies other than the base currency of the Fund or you invest in a share class of a different currency to the Fund (unless 'hedged'), the value of your investment may be impacted by changes in exchange rates.

- Securities within the Fund could become hard to value or to sell at a desired time and price, especially in extreme market conditions when asset prices may be falling, increasing the risk of investment losses.

- The value of an investment and the income from it can fall as well as rise and you may not get back the amount originally invested.

- Tax assumptions and reliefs depend upon an investor's particular circumstances and may be subject to change.

<sup>1</sup> Based on Fixed Income component look through

Source: Nedgroup Investments



February 2024

### MARKET COMMENTARY

February was a strong month for risk assets, with several major equity indices reaching record highs where continued excitement around artificial intelligence (AI) played a significant role in steering market dynamics. The "Magnificent 7", a group of technology and AI-related stocks, posted their best performance in 9 months and among them, Nvidia stood out, surging by 28.6% following strong underlying earnings growth. The month was not without it challenges though, particularly in the commercial real estate and regional banking sector which came under scrutiny at the beginning of the month. Concerns surfaced within New York Community Bancorp after they reported losses on January 31 that were driven by expected loan losses in commercial real estate. Although seemingly isolated at present, it has raised the prospect that the full impact of higher interest rates may be yet to materialise, particularly given the substantial debt that needs refinancing over 2024 and 2025. Despite these concerns leading to a degree of volatility, investors remained glass-half-full, after a promising jobs report revealed strong payroll growth in the current month, as well as positive upward revisions in the two previous months, allowing them to revel in the prospect of broader economic resilience. Of course, with one eye squarely focused on growth dynamics, the other invariably latched onto the latest developments within the inflationary landscape. It was here where investors broke poise slightly, as a hotter-than-expected reading forced some to rethink their projected path for interest rate cuts. The result having negative implications for the bond market, where climbing yields led to some capital loss.

In terms of market returns, global equities (4.7%) were positive in February however there was a large variation across regions. Japan (+5.5%) and the US (+5.3%) were by far the best performing areas as both regions saw their primary stock indices reach all-time record highs. The UK (+0.7%) finished the month in positive territory, but with returns far more muted in comparison. In terms of equity styles, growth stocks (+6.0%) outperformed value (+2.6%), and small-cap stocks (+3.3%) lagged large caps (+4.7%). This was reflected in sector performance, with Consumer discretionary (+7.9%) and Information Technology (+6.2%) the strongest two sectors, whilst Utilities (-0.4%) lagged significantly.

Fixed income markets were also mixed, with higher quality government bonds underperforming the lower quality credit space. The higher-than-expected inflation reading pushed back market expectations for rate cuts and forced bond yields to rise, meaning that the Global Aggregate bond index fell -0.7% over the month. Strong macro data dominated the narrative on the credit side however, meaning that the risker Global High Yield (0.5%) was positive over February.

In the real assets space, both global real estate (-0.4%) and global infrastructure (+0.0%) underperformed, reflecting their sensitivity to rising interest rate expectations. Commodities displayed mixed performance over the month, such that whilst the broad index was negative (-1.5%), there was significant divergence within the index. Picking out the highlights, Crude Oil (+2.9%) rose sharply on the back of developments in the middle east, whereas Agriculture (-4.4%) finished the month in negative territory.

## PORTFOLIO COMMENTARY

The end of February saw the Income MultiFund close the month down around -1.1% for both the GBP share classes and US dollar share classes.

Fixed income positions were soft on the month, with the shorter-duration iShares \$ Treasury Bond 1-3yr ETF (-0.4%) faring better than the longer-duration iShares \$ Treasury Bond 7-10yr ETF (-1.8%) given increased pressures from rising yields as investors dialled back the chance of rate cuts. A similar picture was also seen in investment-grade credit, with the longer maturity PIMCO Global IG Credit (-0.9%) and our more recent core holding in Nedgroup Global Strategic Bond Fund (-0.9%) experiencing declines.

The portfolio's small holding in high dividend paying UK stocks via the iShares UK Dividend ETF (-2.7%) underperformed due to its high exposure to cyclical stocks. Elsewhere, there was a wide range of performances within our real asset and alternative strategy holdings. Within property, Balanced Commercial Property (+3.2%) continued to rise following a further sale of one of its office holdings, reshaping the portfolio away from structurally



challenged areas to ones supported by growth, such as to industrial & logistics and retail warehousing. Conversely, our more defensive holdings in UK care homes, Impact Healthcare REIT (-3.4%), and Target Healthcare REIT (-5.5%), lagged. Within renewables, The Renewable Infrastructure Group (-4.3%) and Greencoat UK Wind (-3.0%) ended the month lower as NAV releases disappointed on the back of lower power prices and generation falling below budget due to low wind resources. Greencoat Renewables (+0.9%) and JLEN Environmental Asset Group (+6.5%) managed to buck this negative trend. Our traditional infrastructure holdings diverged with Atlas Global Infrastructure (-2.0%) falling behind 3i Infrastructure (+1.4%). Finally, our position in Gold (-0.3%), via WisdomTree Core Physical Gold ETC, fell due to a combination of rising bond yields and US dollar strength.

Within alternatives, our private equity holdings, Oakley Capital Investments (+2.1%) and Princess Private Equity (+0.8%) followed equity markets higher, whilst in song royalties, Hipgnosis Songs Fund (-9.4%) continued to disappoint. Our energy efficiency holdings saw a rebound from last month's weakness, with SDCL Energy Efficiency (+19.5%) and Gresham House Energy Storage Fund (+8.6%) standing out following news that their capacity markets auction cleared at a higher price than expected.

Finally, in terms of portfolio activity, we rebalanced some of our positions back to target to ensure alignment with our long-term investment goals.

## NEDGROUP INVESTMENTS MULTIFUNDS PLC INCOME MULTIFUND



#### **Nedbank Private Wealth**

Nedbank Private Wealth is an Authorised Financial Services Provider in South Africa

#### Nedbank Private Wealth Limited

Exchange rate changes may affect the value of investments. Nedbank Private Wealth is a registered trade name of Nedbank Private Wealth Limited. The parent of Nedbank Private Wealth Limited is Nedbank Group Limited, which is incorporated in South Africa and is regulated by the South African Reserve Bank. The latest audited report and accounts, and details of the credit rating are available at <u>www.nedbankprivatewealth.com</u>. Nedbank Private Wealth Limited is Nedbank Group Limited, <u>which is incorporated</u> in South Africa and is regulated by the South African Reserve Bank. The latest audited report and accounts, and details of the credit rating are available at <u>www.nedbankprivatewealth.com</u>. Nedbank Private Wealth Limited is licensed by the Isle of Man Financial Services Authority and is a participant in the Isle of Man Depositors' Compensation Scheme as set out in the Compensation of Depositors Regulations 2010. For full details, please see <u>www.ionfisa.im</u>. Registered office: St Mary's Court 20 Hill Street Douglas Isle of Man. The Jersey Pranch is regulated by the Jersey Financial Services Commission and is a participant in the Jersey Banking Depositor Compensation Scheme. See <u>www.aov.je/dcs</u> for full details of the Scheme and banking groups covered. The London branch is authorised by the Prudential Regulation Authority. Registration No: 313189. Your eligible deposits with Nedbank Private Wealth Limited, London branch, are protected up to a total of £85,000 by the Financial Services Compensation Scheme, the UK's deposit guarantee scheme. Any deposits you hold above the £85,000 limit are unlikely to be covered. Please ask for further information or visit <u>www.fscs.org.uk</u>. The UAE representative office in Dubai is licensed by the Central Bank of UAE. Licence No: 13/191/2013. Representation in South Africa is through Nedbank Limited. Registered in South Africa with Registration No 1951/000009/06, an authorised financial services and registered credit provider (NCRCP16)

#### Nedgroup Investments MultiFunds Plc - (the Fund) - disclaimer

This is a marketing communication. Please refer to the prospectus, the key investor information documents (the **KIIDs/PRIIPS KIDS**) and the financial statements of Nedgroup Investments MultiFunds PLC (the **Fund**) before making any final investment decisions. These documents are available from Nedgroup Investments (IOM) Ltd (the **Investment Manager**) or via the website: www.nedgroupinvestments.com.

This document is of a general nature and intended for information purposes only, it is not intended for distribution to any person or entity who is a citizen or resident of any country or other jurisdiction where such distribution, publication or use would be contrary to law or regulation. Whilst the Investment Manager has taken all reasonable steps to ensure that this document is accurate and current at the time of publication, we shall accept no responsibility or liability for any inaccuracies, errors or omissions relating to the information and topics covered in this document. A decision may be made to terminate the arrangement made for the marketing of the Fund in accordance with Art93a of Directive 2009/65/EC and Art 32a of Directive 2011/61/EU.

#### Nedgroup Investments MultiFunds PIc (the Fund) – disclaimer (continued) The Fund is authorised and regulated in Ireland by the Central Bank of Ireland. The Fund is

The Fund is authorised and regulated in Ireland by the Central Bank of Ireland. The Fund is authorised as a UCITS pursuant to the European Communities (Undertakings for Collective Investment in Transferable Securities) Regulations 2011 as amended and as may be amended, supplemented, or consolidated from time-to-time and any rules, guidance or notices made by the Central Bank which are applicable to the Fund. The Fund is domiciled in Ireland. Nedgroup Investment (IOM) Limited (reg no 57917C), the Investment Manager and Distributor of the Fund, is licensed by the Isle of Man Financial Services Authority. The Depositary of the Fund is Citi Depositary Services Ireland DAC, 1 North Wall Quay, Dublin 1, Ireland. The Administrator of the Fund is Citibank Europe plc, 1 North Wall Quay, Dublin 1, Ireland.

The sub-funds of the Fund (the **Sub-Funds**) are generally medium to long-term investments and the Investment Manager does not guarantee the performance of an investor's investment and even if forecasts about the expected future performance are included the investor will carry the investment and market risk, which includes the possibility of losing capital.

The views expressed herein are those of the Investment Manager/Sub-Investment Manager at the time and are subject to change. The price of shares may go down as well as up and the price will depend on fluctuations in financial markets outside of the control of the Investment Manager. Costs may increase or decrease as a result of currency and exchange rate fluctuations. If the currency of a Sub-Fund is different to the currency of the country in which the investor is resident, the return may increase or decrease as a result of currency fluctuations. Income may fluctuate in accordance with market conditions and taxation arrangements. As a result an investor may not get back the amount invested. Past performance is not indicative of future performance and does not predic thure returns. The performance data does not take account of the commissions and costs incurred on the issue and redemption of shares. The Sub-Funds invest in portfolios of other collective investment schemes that levy their own charges, which could result in a higher fee structure. Fees are outlined in the relevant Sub-Fund supplement available from the Investment Manager's website.

The Sub-Funds are valued using the prices of underlying securities prevailing at 11pm Irish time the business day before the dealing date. Prices are published on the Investment Manager's website. A summary of investor rights can be obtained, free of charge at www.nedgroupinvestments.com.

**Distribution**: The prospectus, the supplements, the KIIDs/PRIIPS KIDS, the articles of association, country specific appendix as well as the annual and semi-annual reports may be obtained free of charge from the country representative and the Investment Manager. The Investment Manager may decide to terminate the arrangements made for the marketing of its collective investment undertakings in accordance with Art 93a of Directive 2009/65/EC and Art 32a of Directive 2011/61/EU.

U.K: Nedgroup Investment Advisors (UK) Limited (reg no 2627187) authorised and regulated by the Financial Conduct Authority is the facilities agent. The Fund and certain of its subfunds are recognised in accordance with Section 264 of the Financial Services and Markets Act 2000.

Isle of Man: The Fund has been recognised under para 1 sch 4 of the Collective Investments Schemes Act 2008 of the Isle of Man. Isle of Man investors are not protected by statutory compensation arrangements in respect of the Fund.

#### Nedgroup Investments International contact details

Tel: +44 (0)1624 645150 Tel: 0800 999 160 (toll free from South Africa only)

Fax: +44(0) 1624 670630

Email: helpdesk@nedgroupinvestments.com

Website: <u>www.nedgroupinvestments.com</u> Address: First Floor, St Mary's Court, 20 Hill Street, Douglas, Isle of Man, IM1 1EU British Isles